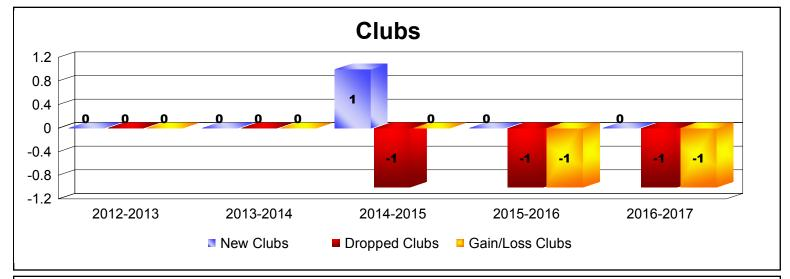
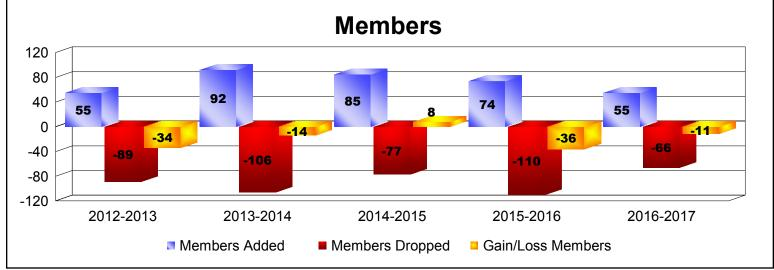
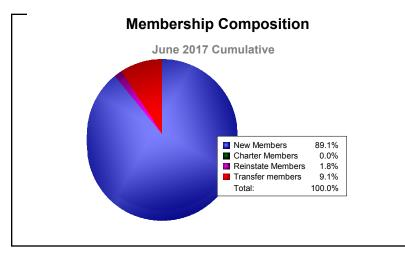
District 101 P

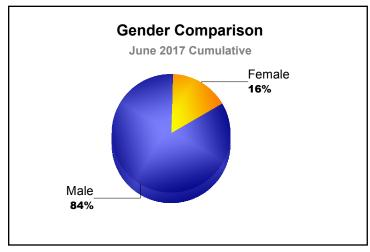
As of June 2017 Cumulative

Year	New Clubs	Dropped Clubs	Gain/ Loss Clubs	New Members	Charter Members	Reinstate Members	Transfer Members	Total Member Added	Total Members Dropped	Gain/ Loss Members
2012-2013	0	0	0	51	0	0	4	55	-89	-34
2013-2014	0	0	0	83	0	2	7	92	-106	-14
2014-2015	1	-1	0	60	20	4	1	85	-77	8
2015-2016	0	-1	-1	70	1	0	3	74	-110	-36
2016-2017	0	-1	-1	49	0	1	5	55	-66	-11
Average	0	-1	0	63	4	1	4	72	-90	-17









MBR0065 Page 1 of 1 7/21/2017 12:53:21PM